FTI-GMT3: Vehicle Coverage and Preparation Notes

F	RSTECH, LLC. SUPPORT - 1(888) 820-3690, EXT. 203
_	SUPPORT - 1(888) 820-3690, EXT. 203

Make	Model	Year	Install	CAN	Lights	Туре	ВСМ	Configuration
DL-GM12					Park / Auto			Feature Option
GMC	Canyon STD Key AT	2021-22	Type 2	Type B	Type A	Key	LSC	None
	w/o OnStar or OEM Alarm		+ Locks					

Firmware: This installation uses BLADE-AL(DL)-GM12, flash module and update the controller firmware before installing.

Install: **Type 2** installation sources CAN data from the white connector of the BCM, requiring the use of the 'B-connector, the connector marked 'A' is not used.

Lights: Type A lights (standard parking lights) are provided, as are **Type H** (hazard lights), both incorporated in the harness for visual display of runtime status/diagnostics. Re-pinning of the CM I/O (gray) harness is required, regardless of which type you choose to use, both options have been provided for your selection. If you choose hazards you will also need to configure the selected POC for one of the following hazard control options, **Hazard1** (POC option #30 (momentary) **or Hazard2** (POC option #23 (latching), depending on hazard switch operation.

Locks: The CM lock connector is mandatory for this installation type. The harness assembly is pre-wired provide the necessary analog control.

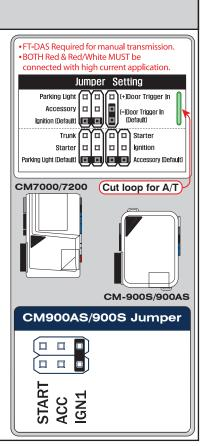
Lock connector is REQUIRED for this installation type. :)

FTI-GMT3 - Installation and Configuration Notes

- A REQUIRED CONNECTION, SEE NOTE ABOVE
- B REQUIRED CONNECTION
- REQUIRED CONFIGURATION TYPE B
- D REQUIRED CONFIGURATION KEY TYPE

, MMMMMM
The Amminute of the second
\$ 19 mg 2
WALL STATE OF THE
22 3 3 3 3 3 3 3 3 3 3
The second of th
My Marine Comment

	FEATURE COVERAGE																				
0		0	0	0	0		0			0		0	0	0	0	0	0	0	0	0	
IMMOBILIZER DATA		DOOR LOCK	DOOR UNLOCK	ARM OEM ALARM	DISARM OEM ALARM		3X LOCK START			DOOR STATUS		RAP SHUTDOWN	BRAKE STATUS	E-BRAKE STATUS	тасн оптрит	DATA/MUX IGN/ST	HOOD STATUS	SECURE TAKEOVER	PARKING LIGHTS	HAZARD LIGHTS	



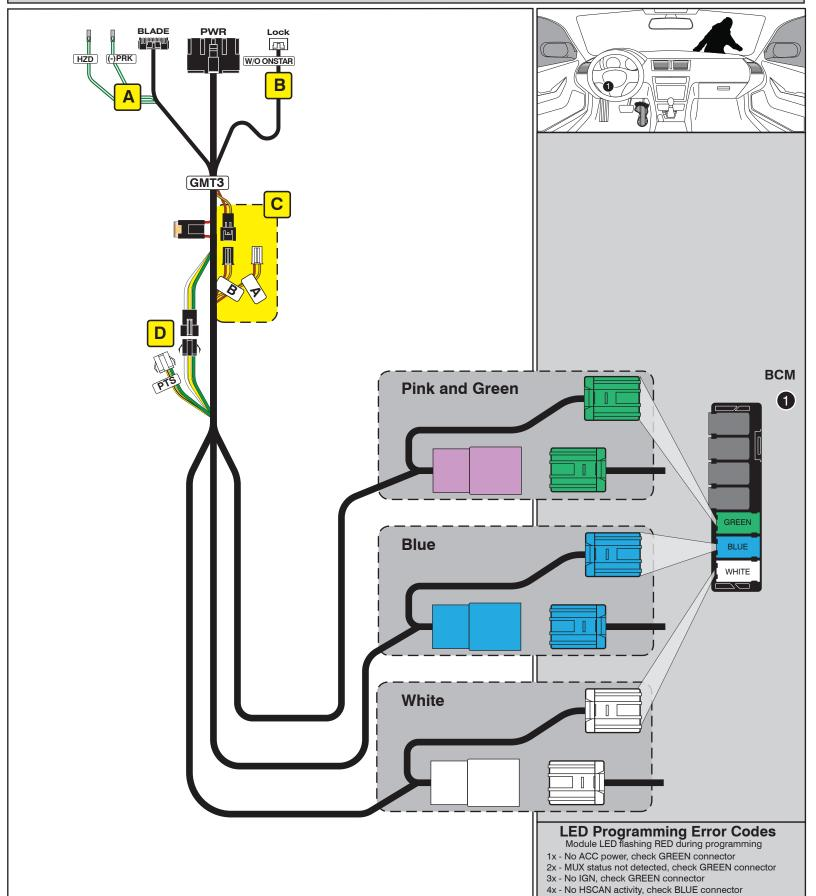
5x - No SWC activity, check BLUE connector

9x - IGN ON, confirm key has been removed 10x - Keysense active, confirm key has been removed

11x - No ACC, confirm key is on 12x - No IGN, confirm key is on

6x - Wrong SWC message, confirm key has been removed 7x - No ACC power, check GREEN connector 8x - No immobilizer data, check GREEN & BLADE connectors

13x - VIN not matching Weblink data, contact engineering



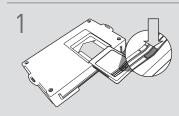


DOORLOCK INTERFACE
GENERAL MOTORS

Patent No. US 8,856,780 CA 2759622

Page 58 of 59 COM-BLADE-AL(DL)-GM12-EN Doc. No.: ##74801## 20210312

CARTRIDGE INSTALLATION



Slide cartridge into unit. Notice button under LED.

2

Ready for Module Programming Procedure.

MODULE PROGRAMMING PROCEDURE - WITH KLON

